

### The CMO Scorecard

The Advertising Metrics That Drive Business Outcomes



Ty Heath
Director, Market Engagement,
B2B Institute



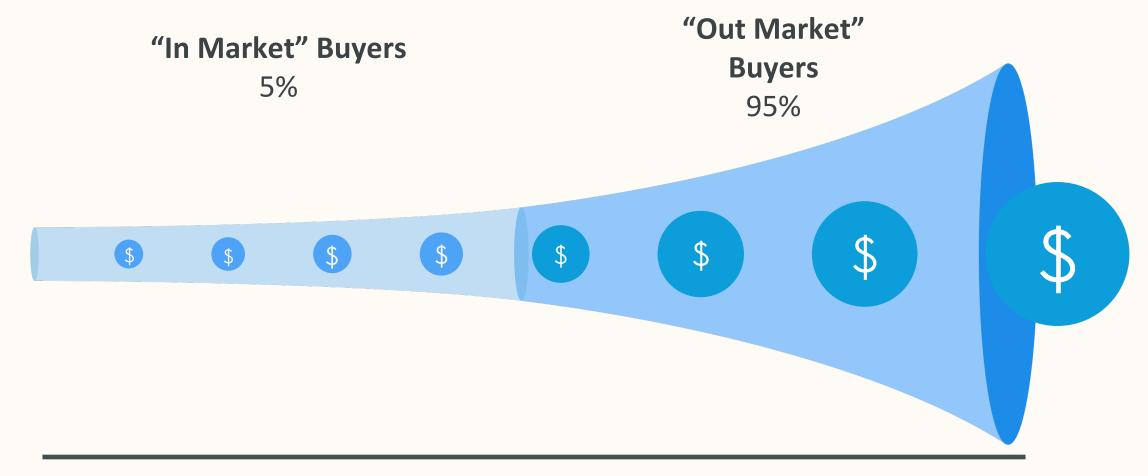
Derek Yueh
Partnership Lead,
B2B Institute



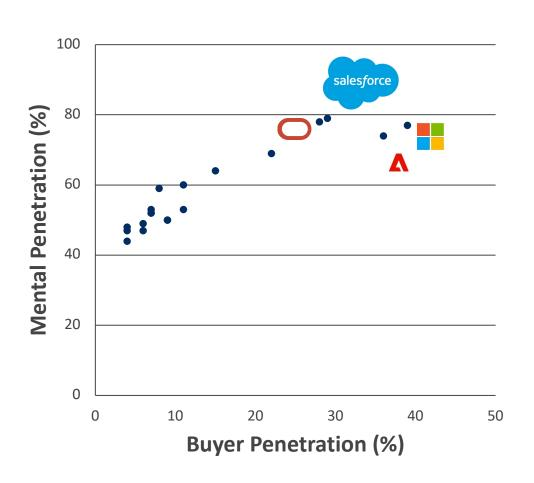




### The Cash Flow Funnel: Performance Branding Influences The 95% of Buyers Who Are Out-Of-Market At Any Time



#### Win The Mind To Win The Market.



#### Brands Recalled In Top CRM Buying Situations

To Make Customer
Interactions More Efficient
(e.g., Website Visits,
Responding to Queries,
Meetings)

When Real-Time Customer Information Reporting Is
Important

- Microsoft Dynamics 365
- Oracle
- SAP

**Brands Retrieved** 

- Oracle
- SAP

### We're On A Mission To Make Brand Marketing Just As Quantifiable As "Direct Response" Marketing.







Creative

Media

Outcomes

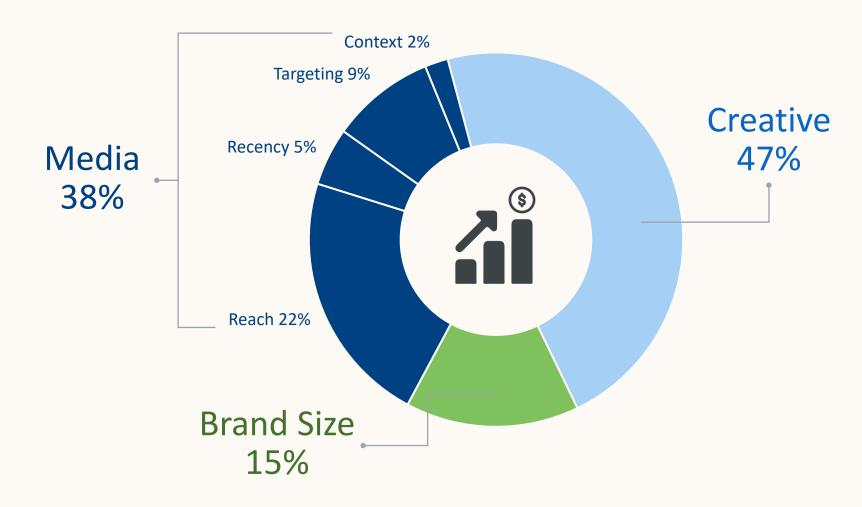
	B2B Index	Attention	Branding	Linkage	Effectiveness	Efficiency	Evenness	Market	Hire	Sell
Company 1	1.00	0.17	0.91	0.84	0.00	0.53	1.00	0.76	1.00	0.93
Company 2	0.80	0.32	0.30	0.60	0.28	0.66	0.58	1.00	0.48	1.00
Company 3	0.72	0.42	1.00	0.50	0.67	0.78	0.16	0.18	0.55	0.63
Company 4	0.55	1.00	0.35	0.66	0.95	0.71	0.10	0.20	0.03	0.10
Company 5	0.52	0.35	0.00	0.55	0.45	0.71	0.68	0.00	0.93	0.32
Company 6	0.40	0.17	0.39	0.30	0.54	0.34	0.32	0.35	0.75	0.27
Company 7	0.39	0.52	0.96	0.08	0.95	0.79	0.02	0.07	0.02	0.00
Company 8	0.37	0.15	0.78	0.23	0.81	0.93	0.03	0.34	0.02	0.01

#### Introducing

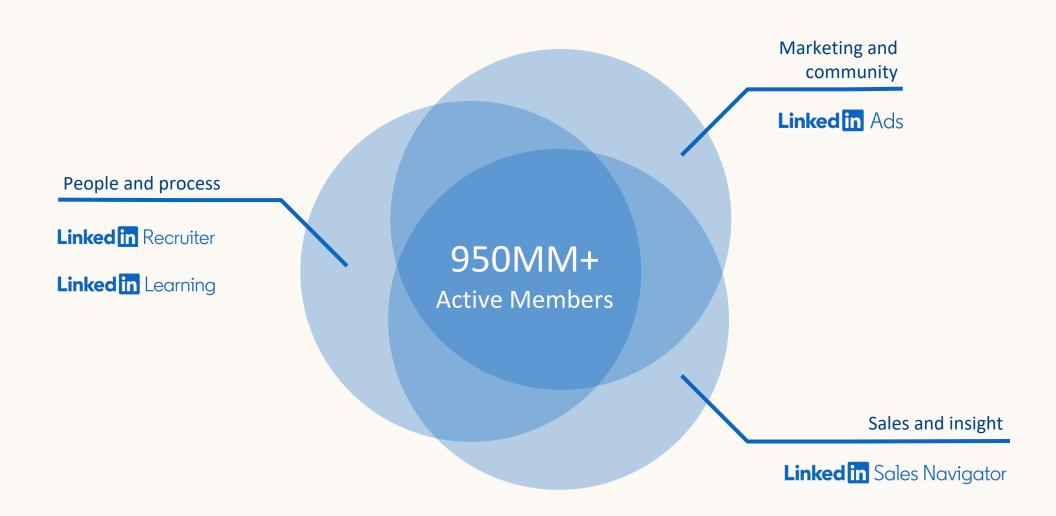
#### The CMO Scorecard



### The CMO Scorecard Measures The Marketing Inputs That Matter: Creative And Media.



### The CMO Scorecard Links Inputs to the Outcomes You Can Expect to See With Strong Brands: Hire, Market, Sell



### The CMO Scorecard Links Your Brand Advertising Performance To The Outcomes Your C-Suite Cares About.

#### The "CMO" Scorecard





#### Creative

How effectively does our creative drive attention, branding, and linkage?



#### Media

How effectively, evenly, and efficiently do we reach the category?



#### **Outcomes**


How effectively does our advertising drive business outcomes?





### Creative









### Creative Is The Biggest Edge Opportunity In B2B. **Effective Creative Drives 10-20X More Sales.**

Journal of Advertising, 45(1), 102–112 Copyright © 2016, American Academy of Advertising ISSN: 0091-3367 print / 1557-7805 online DOI: 10.1080/00913367 2015 1077491



#### **Creative That Sells: How Advertising Execution Affects Sales**

#### Nicole Hartnett, Rachel Kennedy, Byron Sharp, and Luke Greenacre

Ehrenberg-Bass Institute for Marketing Science, University of South Australia, Adelaide, Australia

Advertising creative is widely accepted as critical to advertising success. However, generalizations of what works in applied settings across different conditions are few. The present study replicates the seminal work of Stewart and Furse (1986). who investigated the effect of more than 150 creative devices on several copy-testing measures of advertising effectiveness. We replicate the analysis using the original codebook but examine the link to in-market, short-term sales effectiveness. We use a large sample of 312 television ads from several product categories aired in multiple countries. Our findings indicate that the codebook remains relevant for characterizing current advertising practices but many of the creative devices found most (or least) effective differ to those from the original study. Similar to Stewart and Furse (1986), no single creative device can do much alone to explain sales effectiveness. There is no one simple cookbook for making sales effective advertising, though such research offers some important guidelines.

Advertising creative, or content, is commonly acknowledged as the primary determinant of advertising effectiveness. Many studies drawing on diverse methods, including sales data audits (Blair and Kuse 2004), split-cable experiments (Lodish et al. 1995), and single-source analysis (Wood 2009), show enormous variation in the sales effects of different creative; variation that is larger than that recorded for typical changes in advertising weight or expenditure. Wood (2009),

#### for example, found that powerful creative was 10 to 20 times more sales effective than mediocre creative.

Exploring the efficacy of the various creative message strategies (i.e., what is communicated) and creative execution devices (i.e., how it is communicated) used in advertising is therefore an important area of research that has a long history. Initial studies of advertising's creative effects examined mechanical devices (e.g., size, headline, color) that improved print advertising recognition and readership (Twedt 1952), which evolved to include message devices (e.g., quality appeals, comparisons) (Holbrook and Lehmann 1980), and then sound and motion devices for broadcast advertising (e.g., background music played, voiceovers, scene changes) (Stewart and Furse 1986).

How advertising creative contributes to advertising effectiveness continues to attract interest and debate in academic journals. Researchers have theorized and investigated how the dimensions of creativity (e.g., divergence, relevance) (Lehnert, Till, and Ospina 2014; Sasser and Koslow 2008; Smith and Yang 2004) or the nuances of specific creative devices relate to consumers' responses to advertising. Most recent examples include rhetorical figures (Theodorakis, Koritos, and Stathakopoulos 2014), gender stereotypes (Eisend, Plagemann, and Sollwedel 2014), and comedic violence (Yoon and Kim 2014). Exploring different conditions (e.g., products, services, social issues) and consumer groups (e.g., various demographic factors, involvement with the ad or brand) has also revealed dif-

... powerful creative to be **10 to 20 times** more sales effective than mediocre creative.

### How Are We Measuring Creative Quality? By Scoring Our Creative On Three Key Metrics.



#### Attention

Do buyers notice our ads?



#### Branding

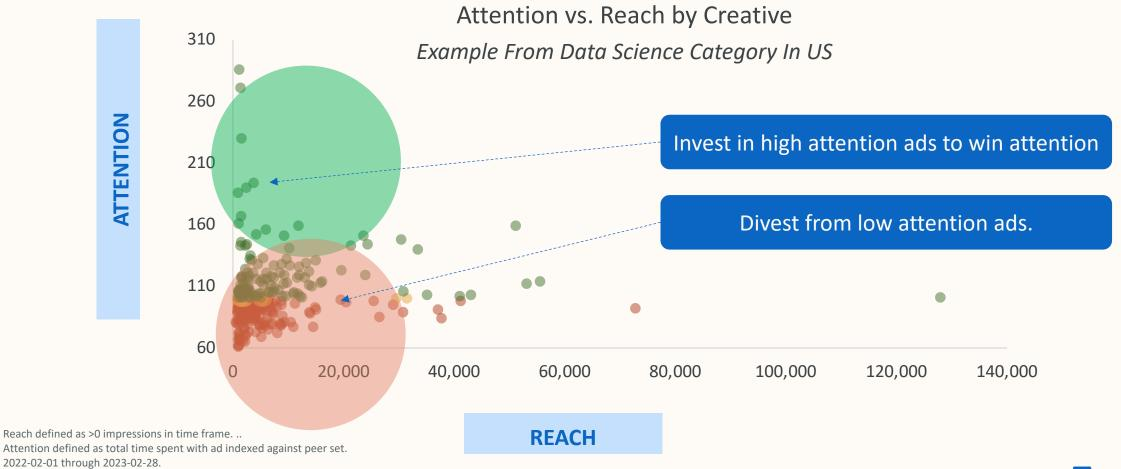
Are our ads attributed to us?



#### Linkage

Do our ads link us to buying situations?

### Buyers Must Notice An Ad To Produce A Response. Attention: Invest In High Attention Ads.

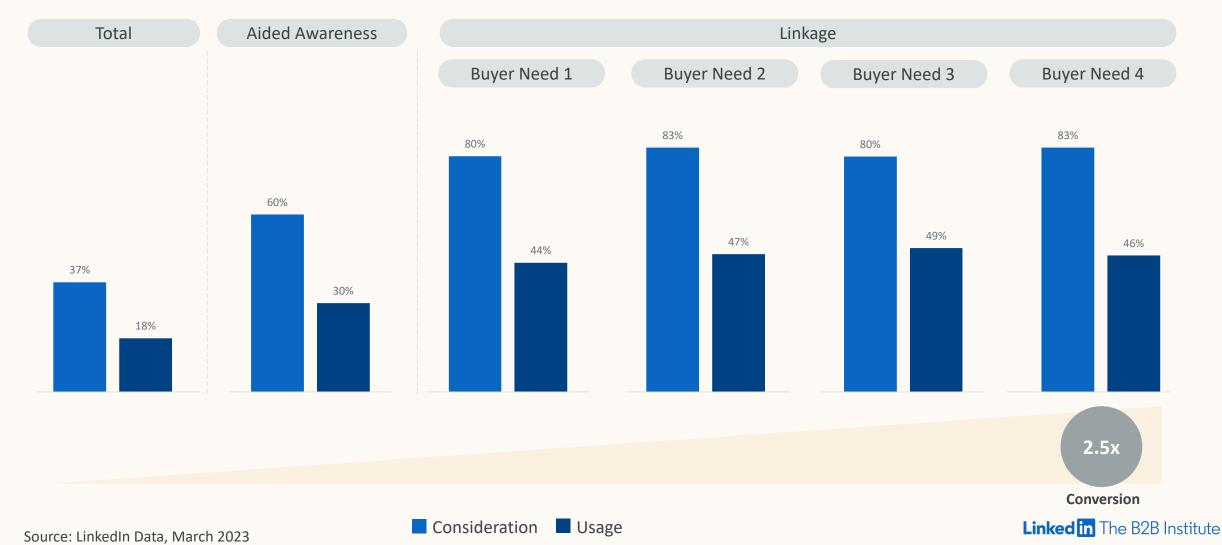


### Once Buyers See An Ad, They Must Know It's Yours. Branding: Use Brand Assets Early And Often.

Asset Recognition Drives Brand Attribution In Cloud

Brand	Brand Assets	Asset Recognition	Brand Attribution	Misattributio n	Category Association Only
AWS		93%	74%	3%	23%
Google Cloud	<u></u>	91%	68%	5%	27%
MSFT	A	65%	14%	11%	74%
Cloudflare	<b></b> .	63%	6%	18%	76%
Dell		61%	1%	18%	81%
Digital Ocean		59%	13%	13%	75%
IBM	<b>ĕ</b> >	57%	38%	6%	57%
MSFT		56%	10%	17%	74%
Oracle	0	54%	20%	7%	73%
Linode	E	52%	9%	10%	81%

#### Buyers Must Link Your Ad To Their Key Needs. Linkage: Align Brand Messaging To Buyer Needs.





#### **The CMO Scorecard**







#### Recommendations



#### **Attention**

Put more media dollars behind ads with higher **dwell**.



#### **Branding**

Brand early and often, using distinctive brand assets, to drive attribution.



#### Linkage

Allocate your keywords to buyer key needs.



### Media





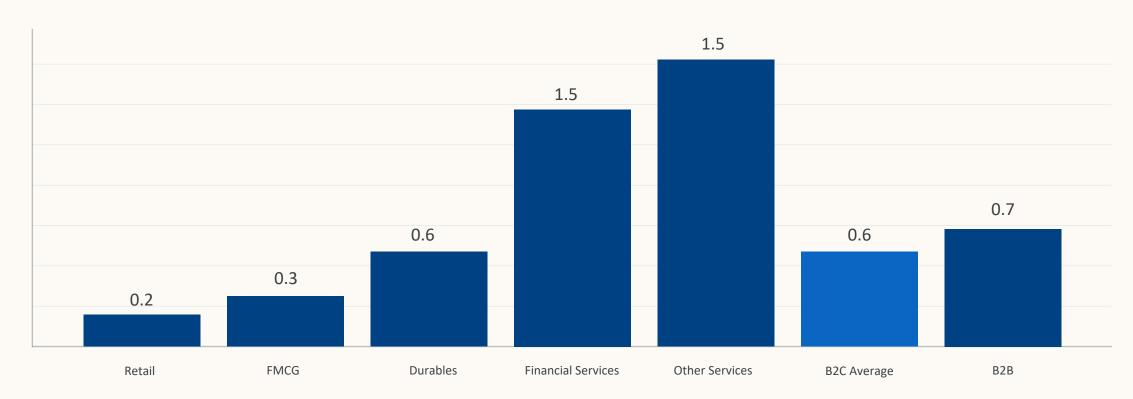






### Second Only To Creative In Significance Is Spend. Grow Your Share Of Voice To Grow Your Share Of Market.

#### % Market Share Gains For +10 Points In eSOV



### How Are We Measuring Media Quality? By Scoring Our Media On Three Key Reach Metrics.



#### Effectiveness

How many category buyers do our ads reach relative to competitors?



#### **Evenness**

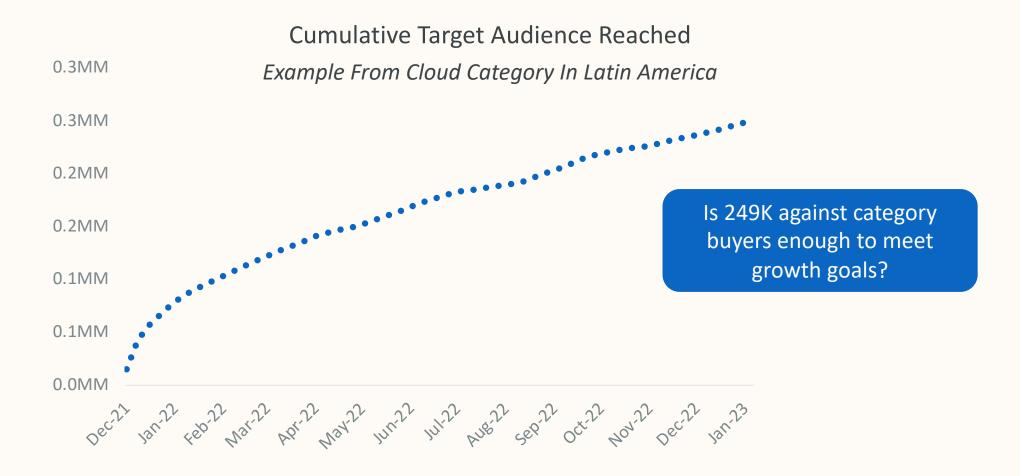
How evenly do we spread our spend over the year?



#### Efficiency

How do we balance spend across objectives to optimize cost per reach?

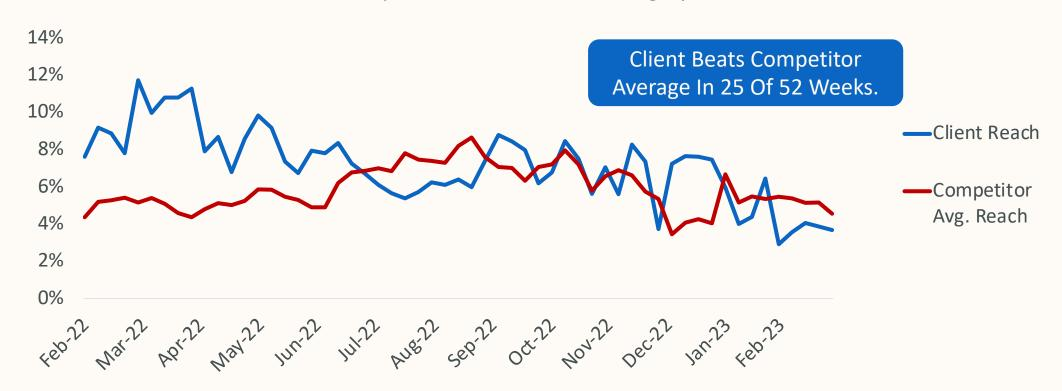
### Effective Media Maximizes Category Reach. Effectiveness: Grow Your Cumulative Reach.



### Effectiveness: And Grow Your Competitive Reach To Influence More Buyers Than Your Competitors.

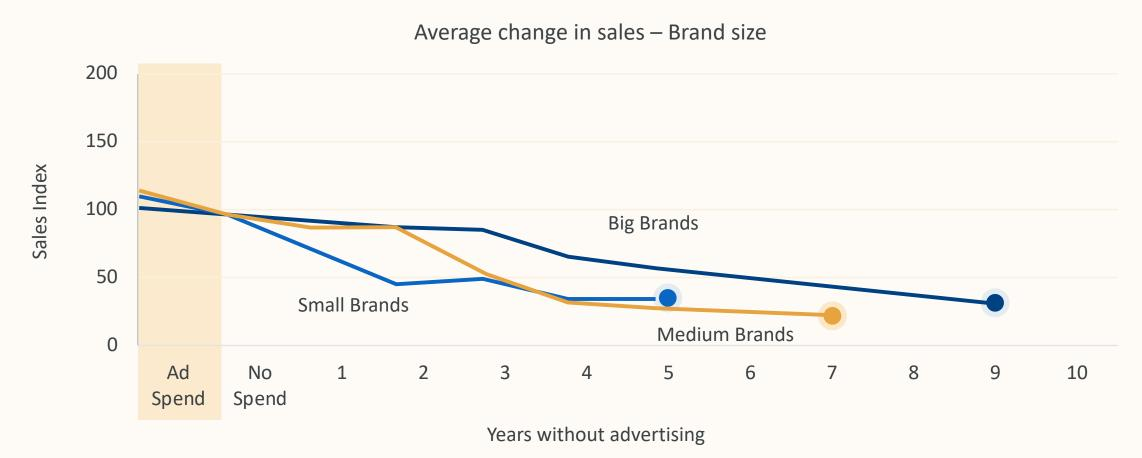
Weekly % Of Audience Reached

Example From Data Science Category In US

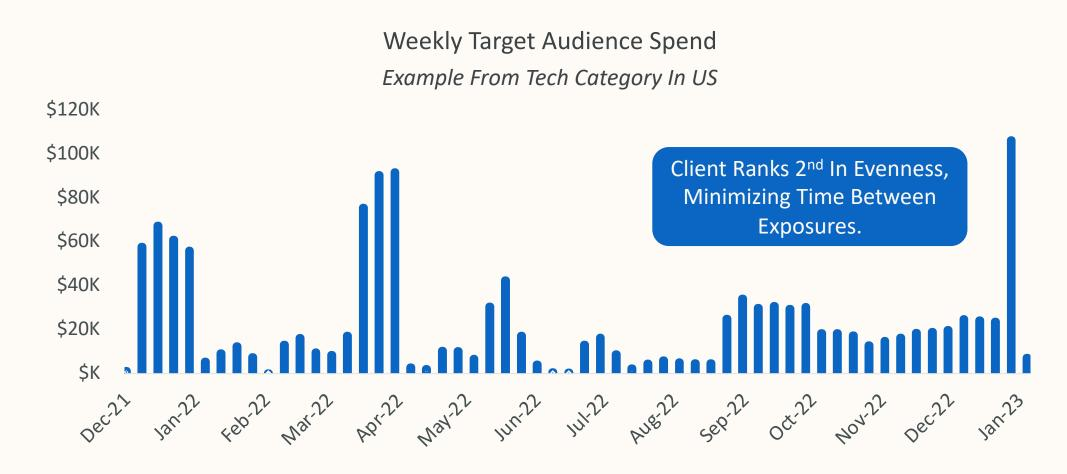




### Media Isn't Just About Reach – It's Also About Recency. Gaps In Reach Cause Memories To Decay.

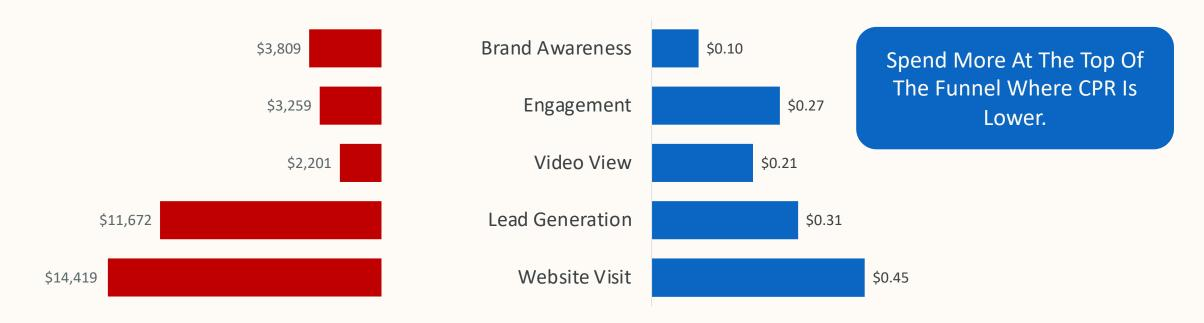


### **Evenness: Spend Evenly Throughout The Year**To Increase Reach & Decrease Decay.



### Efficient Media Is On-Target Media. Efficiency: Spend Across Objectives To Minimize CPR.

Objectives, Spend vs. Cost Per Reach Past 90d Example From Financial Services Category In UK









#### **The CMO Scorecard**



Media

**Outcomes** 

#### Recommendations



#### **Effectiveness**

Maximize your cumulative reach and competitive reach in your category.



#### **Evenness**

Spread your weekly spend evenly over the year.

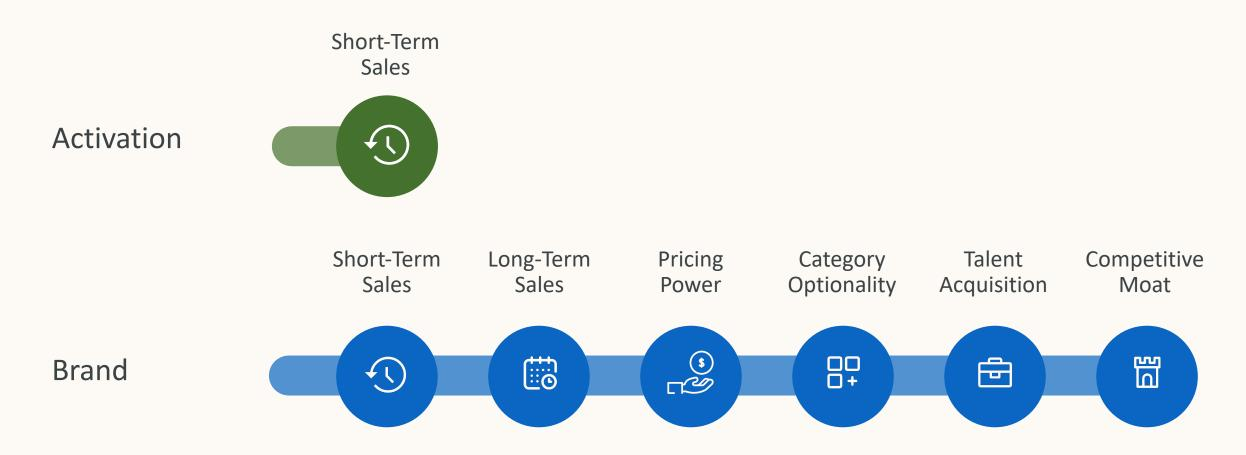


#### Efficiency

Spend more on demand creation objectives to optimize cost per reach.



### Brand Creates Value That Activation Cannot. The Benefits Of Brand Are Asymmetrical.



### How Are We Measuring Outcomes? By Scoring Our Impact On Three Key Business Centers.



#### Marketing

Are we helping marketers get more recall and more leads?



#### Selling

Are we helping sellers get more responses and more meetings?

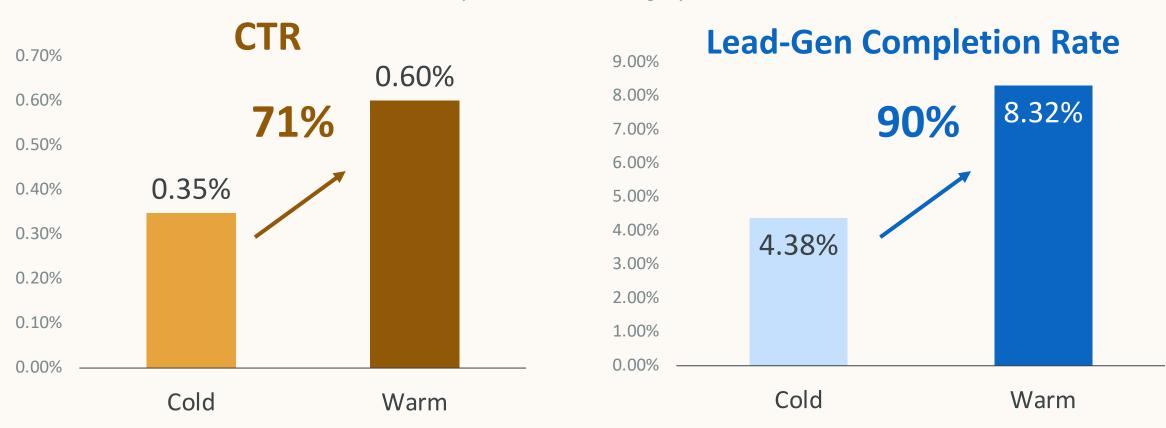


#### Hiring

Are we helping recruiters hire better talent, faster?

### Strong Brands Have Fatter Pipelines. People Who See a Company's Ad Are More Likely to Engage With the Brand

Example From Tech Category In US



### Strong Brands Open More Doors For Sellers. Brand Marketing Makes Buyers More Receptive to Outbound Sales

#### **36%** lift in InMail acceptance rates for sales

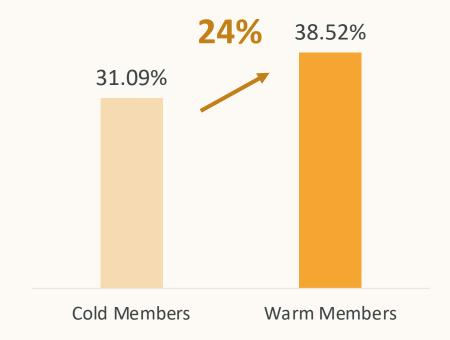
**teams** when prospects were exposed to a campaign in Q4.

**Cold Members** 

# 4.44%

#### **24%** lift in connection requests for sales

**teams** when prospects were exposed to a campaign in Q4.

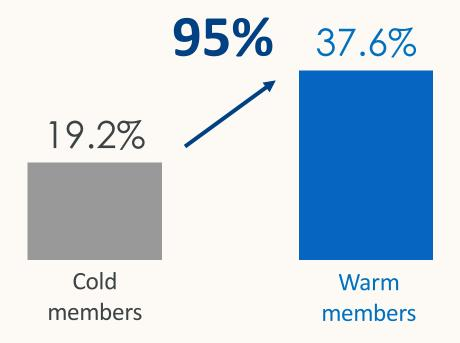


Warm Members

### Strong Brands Attract The Best Talent. People Want to Work for Companies They Know & Believe In.

Warm members are 95% more responsive

(COMPARED TO COLD MEMBERS)

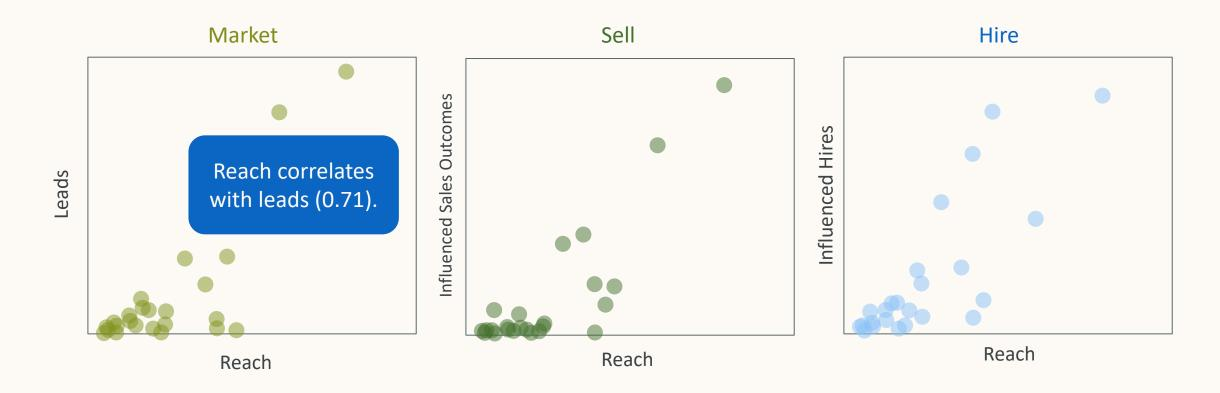


These figures are calculated over the latest 12 months of LinkedIn data. These figures are calculated at the contract-level for selected contracts.

<sup>\*</sup>Warm member = Visiting company/ career page, viewing a job, following your company, impressions and clicks on recruitment ads and clicks/social actions on updates.

<sup>\*</sup>Data reflects period of X-Y; InMail Acceptance Rate is calculated as (# of job opportunity InMails accepted) / (# of job opportunity InMails sent) up to 30 days prior to receiving an InMail.

### Brand Exposure Means More Chances to Get a Response in Marketing, Sales or Hiring.





#### **The CMO Scorecard**







#### Recommendations



#### Marketing

Great creative and great media delivers more **conversions**.



#### Selling

Great creative and great media delivers more **seller responses**.



#### Hiring

Great creative and great media delivers more recruiter responses.

#### Recap

#### The CMO Scorecard



### Prove & Improve Your Advertising Performance With The CMO Scorecard.

#### The "CMO" Scorecard





#### Creative

How effectively does our creative drive attention, branding, and linkage?



#### Media

How effectively, evenly, and efficiently do we reach the category?



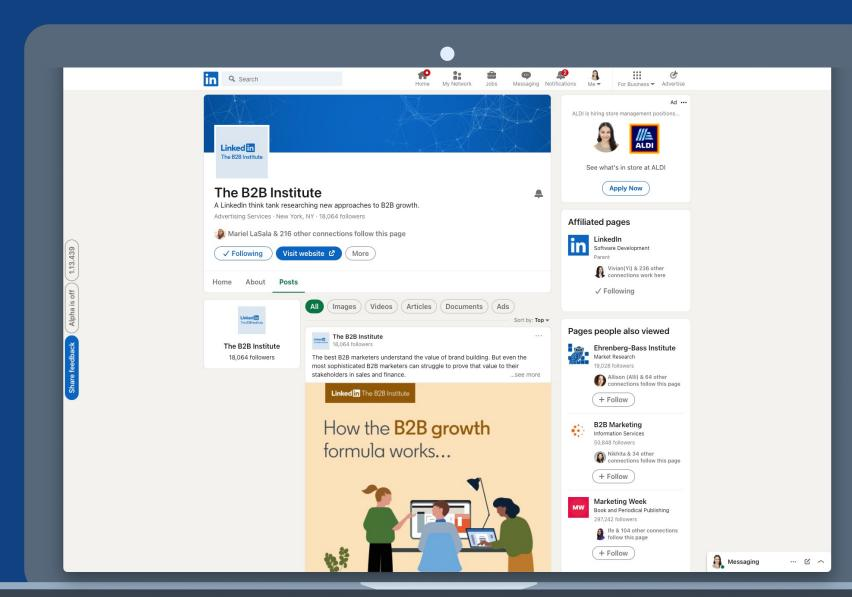
#### **Outcomes**

How effectively does our advertising drive business outcomes?

#### Thank You!

Download The Full Report At b2binstitute.org.





### Get notified about LinkedIn CRM Sync!

#### What is LinkedIn CRM Sync?

This integration makes your HubSpot CRM and Sales Navigator better and stronger. Bringing up-to-date Sales Navigator data and insights into your CRM enriches, improves, and brings your CRM to life! Integrating your CRM with Sales Navigator unlocks the workflows and efficiencies of Sales Navigator.

#### **Benefits:**

- Streamline your sales process
- Enhance lead targeting and engagement
- Access rich data insights, all in one place

Private Beta Fall 2023 | Full Access in 2024



# Want to take your marketing to the next level?

Check out these amazing resources!


Scan to learn more



# LinkedIn is the Place to B2B!

#### Be sure to:

- Follow LinkedIn Ads to discover the latest B2B marketing insights
- Use #ThePlaceToB2B when you post
- Subscribe to our newsletter, This Week in Marketing




#### The Place to B2B

Join us at the LinkedIn Lounge to connect, learn and discover new insights to help grow your business!.

Ask about our exclusive offer for Inbound attendees!







### Let's connect!



Ty Heath
Director, Market Engagement,
The B2B Institute @ LinkedIn



Derek Yueh
Partnership Lead
The B2B Institute @ LinkedIn



